

Noise Monitoring Result

Day Time (0700 - 1900hrs on normal weekdays)

Location: M3a - Tung Lo Wan Fire Station

| | | | Measurement Noise Level | | | Baseline Level | Construction Noise Level | Limit Level |
|----------|-------|---------|-------------------------|------|------|-----------------|--------------------------|-------------|
| Date | Time | Weather | Leq | L10 | L90 | Leq | Leq | Leq |
| | | | | | | Unit: dB(A), (3 | 30-min) | |
| 04/05/11 | 15:43 | Cloudy | 69.2 | 70.7 | 67.2 | = | 69 | 75 |
| 11/05/11 | 15:02 | Fine | 67.2 | 68.9 | 64.4 | = | 67 | 75 |
| 17/05/11 | 13:00 | Cloudy | 68.6 | 70.4 | 65.8 | = | 69 | 75 |
| 24/05/11 | 14:35 | Cloudy | 69.5 | 70.4 | 67.3 | - | 70 | 75 |

Location: M4b - Victoria Centre

| | | | | | | Baseline Noise Level | Construction Noise Level | Limit Level |
|----------|-------|---------|------|------|------|----------------------|--------------------------|-------------|
| Date | Time | Weather | Leq | L10 | L90 | Leq | Leq | Leq |
| | | | | | | Unit: dB(A), (| 30min) | |
| 04/05/11 | 13:00 | Cloudy | 68.9 | 70.5 | 67.1 | - | 69 | 75 |
| 11/05/11 | 15:45 | Cloudy | 72.9 | 74.5 | 70.5 | - | 73 | 75 |
| 17/05/11 | 13:53 | Cloudy | 71.3 | 71.9 | 67.9 | - | 71 | 75 |
| 24/05/11 | 13:00 | Cloudy | 72.4 | 74.5 | 70.1 | - | 72 | 75 |

Location: M5b - City Garden

| | | | Measurement Noise Level | | | Baseline Level | Construction Noise Level | Limit Level |
|----------|-------|---------|-------------------------|------|------|----------------|--------------------------|-------------|
| Date | Time | Weather | Leq | L10 | L90 | Leq | Leq | Leq |
| | | | | | | Unit: dB(A), (| 30min) | |
| 04/05/11 | 14:43 | Cloudy | 70.8 | 72.0 | 69.4 | - | 71 | 75 |
| 11/05/11 | 11:22 | Fine | 66.7 | 67.9 | 65.2 | - | 67 | 75 |
| 17/05/11 | 15:21 | Cloudy | 71.5 | 72.5 | 69.9 | - | 72 | 75 |
| 24/05/11 | 16:21 | Cloudy | 70.0 | 72.0 | 67.8 | - | 70 | 75 |

Location: M6 - HK baptist Church henrietta Secondary School

| | | | Measurement Noise Level | | | Baseline Level | Construction Noise Level | Limit Level |
|----------|-------|---------|-------------------------|------|------|-----------------|--------------------------|-------------|
| Date | Time | Weather | Leq | L10 | L90 | Leq | Leq | Leq |
| | | | | | | Unit: dB(A), (3 | 30-min) | |
| 04/05/11 | 14:00 | Cloudy | 72.6 | 74.1 | 70.8 | 70.7 | 68 | 70 |
| 11/05/11 | 13:25 | Fine | 71.2 | 72.6 | 69.0 | 70.7 | 62 | 70 |
| 17/05/11 | 14:37 | Cloudy | 72.6 | 74.1 | 70.6 | 70.7 | 68 | 70 |
| 24/05/11 | 15:38 | Cloudy | 71.3 | 73.5 | 70.1 | 70.7 | 62 | 70 |

Location: M7e - International Finance Centre (Eastern End of Podium)

| | | | Measurement Noise Leve | | | Baseline Level | Construction Noise Level | Limit Level |
|----------|-------|---------|------------------------|------|------|-----------------|--------------------------|-------------|
| Date | Time | Weather | Leq | L10 | L90 | Leq | Leq | Leq |
| | | | | | | Unit: dB(A), (3 | 30-min) | |
| 04/05/11 | 08:35 | Cloudy | 66.5 | 68.3 | 63.0 | = | 67 | 75 |
| 11/05/11 | 09:25 | Fine | 72.1 | 74.6 | 66.1 | = | 72 | 75 |
| 17/05/11 | 09:00 | Cloudy | 67.8 | 70.1 | 64.2 | = | 68 | 75 |
| 24/05/11 | 08:56 | Cloudy | 71.2 | 73.4 | 69.8 | - | 71 | 75 |

Location: M7w - International Finance Centre (Western End of Podium)

| | | | Measurement Noise Level | | | Baseline Level | Construction Noise Level | Limit Level |
|----------|-------|---------|-------------------------|------|------|-----------------|--------------------------|-------------|
| Date | Time | Weather | Leq | L10 | L90 | Leq | Leq | Leq |
| | | | | | | Unit: dB(A), (3 | 30-min) | |
| 04/05/11 | 09:10 | Cloudy | 70.6 | 71.2 | 69.8 | = | 71 | 75 |
| 11/05/11 | 10:04 | Fine | 71.6 | 73.0 | 70.4 | = | 72 | 75 |
| 17/05/11 | 09:56 | Cloudy | 73.7 | 77.1 | 67.5 | | 74 | 75 |
| 24/05/11 | 09:32 | Cloudy | 71.0 | 72.0 | 68.3 | - | 71 | 75 |



Noise Monitoring Result

Day Time (0700 - 1900hrs on normal weekdays)

Location: M1a - Harbour Road Sports Centre

| | | Measurement Noise Level | | | Baseline Level | Construction Noise Level | Limit Level | |
|----------|-------|-------------------------|------|------|----------------|--------------------------|-------------|-----|
| Date | Time | Weather | Leq | L10 | L90 | Leq | Leq | Leq |
| | | | | | | Unit: dB(A), (3 | 30-min) | |
| 04/05/11 | 10:40 | Cloudy | 73.2 | 75.7 | 67.5 | 69.2 | 71 | 75 |
| 11/05/11 | 11:00 | Fine | 72.8 | 75.4 | 68.6 | 69.2 | 70 | 75 |
| 17/05/11 | 10:50 | Cloudy | 73.4 | 76.2 | 67.7 | 69.2 | 71 | 75 |
| 24/05/11 | 10:28 | Cloudy | 72.4 | 74.5 | 69.8 | 69.2 | 70 | 75 |



Noise Monitoring Result

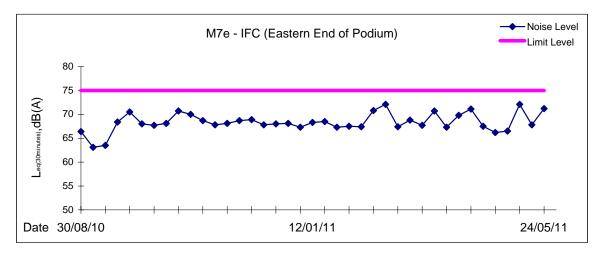
Restricted Time (1900 - 2300 hrs on normal weekdays and 0700-2300 on holiday)

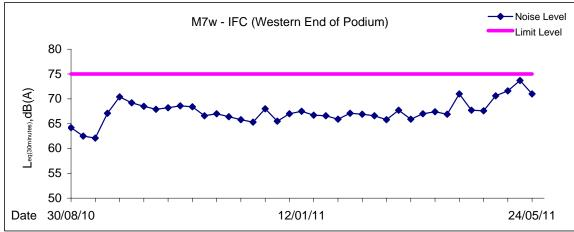
Location: M1a - Harbour Road Sports Center

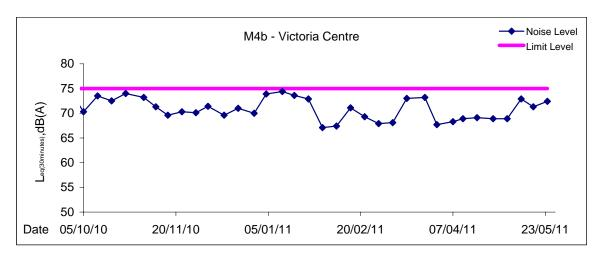
| | | | Measur | ement No | se Level | Average Noise Level | Baseline Level | Construction Noise Level | Limit Level |
|----------|-------|---------|--------|----------|----------|---------------------|----------------------|--------------------------|-------------|
| Date | Time | Weather | Leq | L10 | L90 | Leq | Leq | Leq | Leq |
| | | | | | | l | Jnit: dB(A), (5-min) | | |
| 04/05/11 | 19:21 | | 71.2 | 73.7 | 68.9 | | | | |
| | 19:26 | Fine | 70.5 | 73.2 | 69.0 | 71.1 | 61.1 | 71 | 70 |
| | 19:31 | 1 1 | 71.5 | 74.2 | 68.8 | | | | |
| 11/05/11 | 19:15 | | 71.8 | 73.6 | 69.0 | | | | |
| | 19:20 | Fine | 71.4 | 73.5 | 68.4 | 71.8 | 61.1 | 71 | 70 |
| | 19:25 | | 72.2 | 74.5 | 68.8 | | | | |
| 17/05/11 | 19:15 | | 71.6 | 74.0 | 66.7 | | | | |
| | 19:20 | Fine | 73.0 | 75.5 | 68.5 | 72.6 | 61.1 | 72 | 70 |
| | 19:25 | 1 [| 73.2 | 76.2 | 68.1 | | | | |
| 24/05/11 | 19:17 | | 72.9 | 75.4 | 69.0 | | | | |
| | 19:22 | Fine | 72.9 | 75.6 | 69.4 | 72.9 | 61.1 | 73 | 70 |
| | 19:27 | 1 [| 73.0 | 76.1 | 68.3 | | | | |



Graphic Presentation of Noise Monitoring Result Day Time (0700 - 1900hrs on normal weekdays)

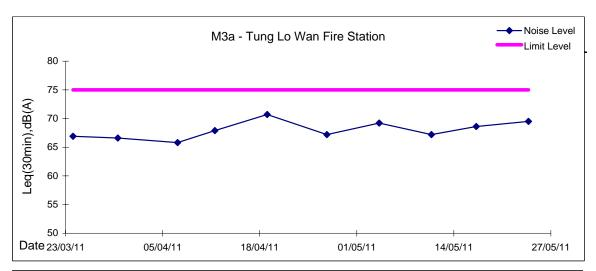


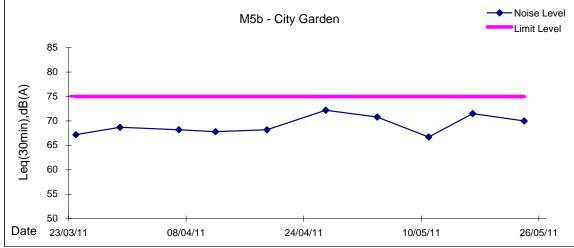


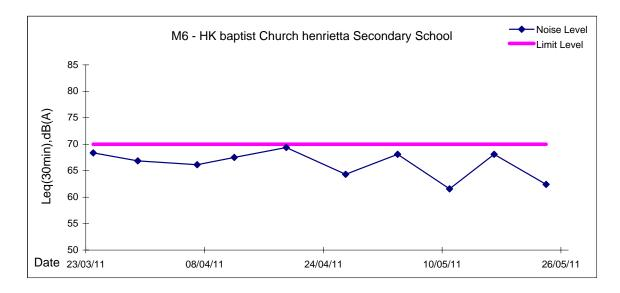




Graphic Presentation of Noise Monitoring Result Day Time (0700 - 1900hrs on normal weekdays)

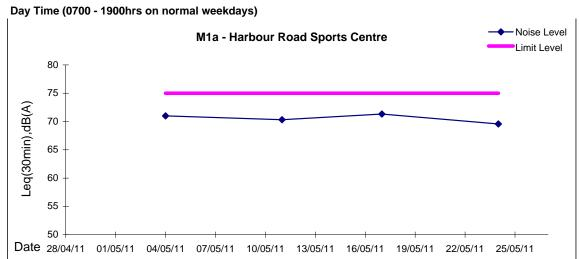








Graphic Presentation of Noise Monitoring Result





Graphic Presentation of Noise Monitoring Result

Restricted Time (1900 - 2300 hrs on normal weekdays and 0700-2300 on holiday)

